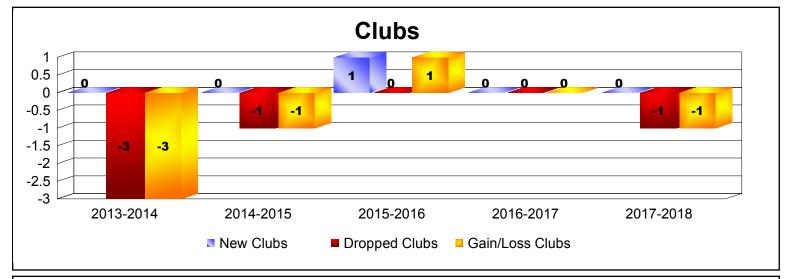
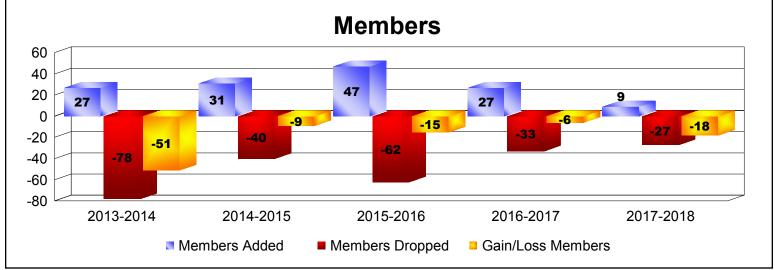
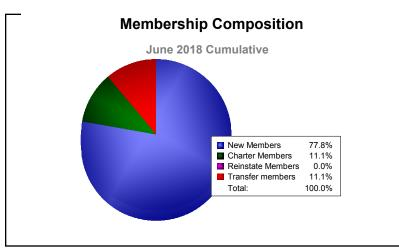
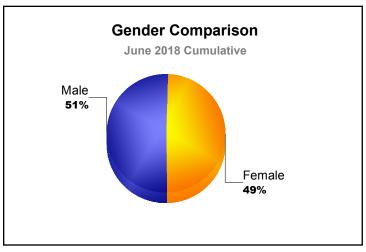
District 123 As of June 2018 Cumulative

Year	New Clubs	Dropped Clubs	Gain/ Loss Clubs	New Members	Charter Members	Reinstate Members	Transfer Members	Total Member Added	Total Members Dropped	Gain/ Loss Members
2013-2014	0	-3	-3	15	3	5	4	27	-78	-51
2014-2015	0	-1	-1	18	4	6	3	31	-40	-9
2015-2016	1	0	1	19	23	1	4	47	-62	-15
2016-2017	0	0	0	24	0	1	2	27	-33	-6
2017-2018	0	-1	-1	7	1	0	1	9	-27	-18
Average	0	-1	-1	17	6	3	3	28	-48	-20









MBR0065 Page 1 of 1 8/27/2018 9:26:25AM